



# The ReligiousInsite Priorities Report 2021

Prepared for: Layton 84041 Study area: 84041

Date of Report: 2/22/2024

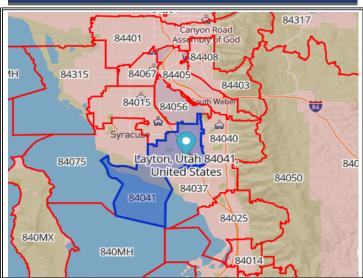
American Beliefs Study Version: 2021

### **About the American Beliefs Study Reports**

The American Beliefs Study provides a projection of likely religious beliefs, preferences, and practices for a defined study area. This report is based on the American Beliefs Study national survey, which MissionInsite conducts every five (5) years. While general religious data is available through various organizations, only MissionInsite can provide current local geography projections. This report is based upon the 2021 American Beliefs Study Survey.

The 2021 American Beliefs Study Survey series contains two reports. *ReligiousInsite* provides insights into community beliefs and religious preferences. *MinistryInsite* focuses on practical applications of the 2021 survey. It includes life concerns, reasons for non-participation (or considered nonparticipation) in a religious congregation or community, and a list of preferred ministries or programs. These are based on the specific study area. Customized priority lists address the study area's concerns, program and ministry preferences and more.

### The Study Area



The *ReligiousInsite Priorities* Report and *MinistryInsite Priorities* Report capture the priorities of some survey questions based upon strengths of beliefs plus the direction of the beliefs, whether towards agreement or disagreement. These two reports correspond to the full reports.

### Contents of the ReligiousInsite Priorities Report

The *ReligiousInsite Priorities* Report has four sections that summarize data about the following topics:

Topics	Page
Beliefs about God	2
Beliefs about Jesus	3
Beliefs about social & moral values	4
Faith and religious involvement	6

### **Data Detail Reports and Supporting Documents**

The *ReligiousInsite Priorities* Report provides a top level view of the full *ReligiousInsite* Report. To learn more, generate the full *ReligiousInsite* Report. To understand your area's ministry and program preferences, run the *MinistryInsite* Report.

Sources: The American Beliefs Study Page 1



# **ReligiousInsite Priority Report 2021**

Prepared for: Layton 84041


Date of Report: Study Area: 84041 American Beliefs Study Version: 2021

American Beliefs Study Region: West

### **Beliefs about God**

**Priority** 

y List	Beliefs about God in Rank Order						
	Ranking	Concern	Ratio	Strength			
	1	God is love and invites the world into a loving relationship.	5.8	Very Strong Agreement			
	2	I have a relationship with one living God.	3.1	Strong Agreement			
	3	I believe God created a literal heaven and hell.	1.8	Somewhat Strong Agreement			
	4	God is the full realization of human potential.	1.3	Somewhat Strong Agreement			
	5	The forces of nature and the spirits within the creation are God for me.	0.9	Neutral Agreement			
	6	God is a higher state of consciousness that people may achieve.	0.9	Neutral Agreement			
	7	Everyone and everything is god.	0.4	Weak Agreement			
	8	I'm unsure/undecided about whether a god exists.	0.3	Very Weak Agreement			
	9	I believe there are many gods.	0.2	Very Weak Agreement			
	10	I don't believe a god exists; the material universe is all that is.	0.2	Very Weak Agreement			
	11	I believe God created the world but takes no further part in it.	0.2	Very Weak Agreement			

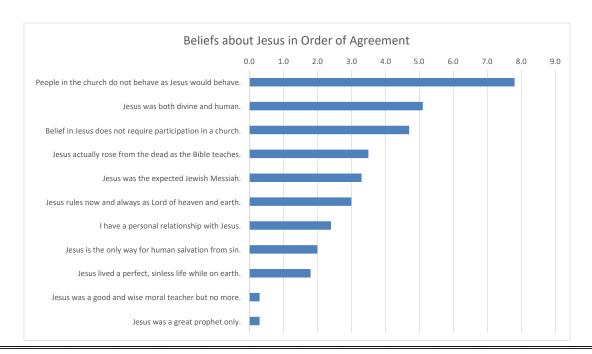


Sources: The American Beliefs Study Page 2

### Beliefs about Jesus

**Priority Li** 

ist	Beliefs about Jesus in Rank Order							
	Ranking	Concern	Ratio	Strength				
	1	People in the church do not behave as Jesus would behave.	7.8	Very Strong Agreement				
	2	Jesus was both divine and human.	5.1	Very Strong Agreement				
	3	Belief in Jesus does not require participation in a church.	4.7	Very Strong Agreement				
	4	Jesus actually rose from the dead as the Bible teaches.	3.5	Strong Agreement				
	5	Jesus was the expected Jewish Messiah.	3.3	Strong Agreement				
	6	Jesus rules now and always as Lord of heaven and earth.	3.0	Strong Agreement				
	7	I have a personal relationship with Jesus.	2.4	Strong Agreement				
	8	Jesus is the only way for human salvation from sin.	2.0	Strong Agreement				
	9	Jesus lived a perfect, sinless life while on earth.	1.8	Somewhat Strong Agreement				
	10	Jesus was a good and wise moral teacher but no more.	0.3	Very Weak Agreement				
	11	Jesus was a great prophet only.	0.3	Very Weak Agreement				

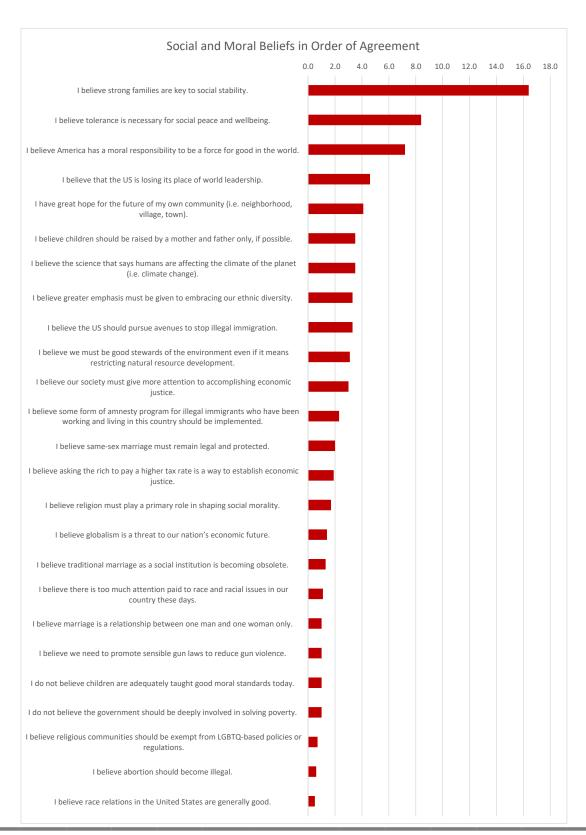


Hint: This report compares the percentage of people who agreed with the statement to those who disagreed with the statement. Those who responded with "No Opinion" are not included.

# Beliefs about Social & Moral Values

Priority List		9	Social an	d Moral	Beliefs b	y Streng	gth of Im	portance

Ranking	Concern	Ratio .	Strength
1	I believe strong families are key to social stability.	16.4	Extremely Strong Agreement
2	I believe tolerance is necessary for social peace and wellbeing.	8.4	Extremely Strong Agreement
3	I believe America has a moral responsibility to be a force for good in the world.	7.2	Very Strong Agreement
4	I believe that the US is losing its place of world leadership.	4.6	Very Strong Agreement
5	I have great hope for the future of my own community (i.e. neighborhood, village, town).	4.1	Very Strong Agreement
6	I believe children should be raised by a mother and father only, if possible.	3.5	Strong Agreement
7	I believe the science that says humans are affecting the climate of the planet (i.e. climate change).	3.5	Strong Agreement
8	I believe greater emphasis must be given to embracing our ethnic diversity.	3.3	Strong Agreement
9	I believe the US should pursue avenues to stop illegal immigration.	3.3	Strong Agreement
10	I believe we must be good stewards of the environment even if it means restricting natural resource development.	3.1	Strong Agreement
11	I believe our society must give more attention to accomplishing economic justice.	3.0	Strong Agreement
12	I believe some form of amnesty program for illegal immigrants who have been working and living in this country should be implemented.	2.3	Strong Agreement
13	I believe same-sex marriage must remain legal and protected.	2.0	Strong Agreement
14	I believe asking the rich to pay a higher tax rate is a way to establish economic justice.	1.9	Somewhat Strong Agreement
15	I believe religion must play a primary role in shaping social morality.	1.7	Somewhat Strong Agreement
16	I believe globalism is a threat to our nation's economic future.	1.4	Somewhat Strong Agreement
17	I believe traditional marriage as a social institution is becoming obsolete.	1.3	Somewhat Strong Agreement
18	I believe there is too much attention paid to race and racial issues in our country these days.	1.1	Neutral Agreement
19	I believe marriage is a relationship between one man and one woman only.	1.0	Neutral Agreement
20	I believe we need to promote sensible gun laws to reduce gun violence.	1.0	Neutral Agreement
21	I do not believe children are adequately taught good moral standards today.	1.0	Neutral Agreement
22	I do not believe the government should be deeply involved in solving poverty.	1.0	Neutral Agreement
23	I believe religious communities should be exempt from LGBTQ-based policies or regulations.	0.7	Somewhat Weak Agreement
24	I believe abortion should become illegal.	0.6	Somewhat Weak Agreement
25	I believe race relations in the United States are generally good.	0.5	Weak Agreement



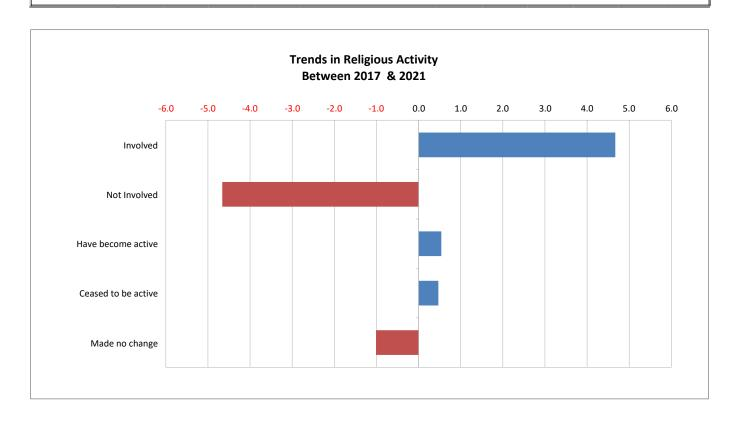
Hint: This report compares the percentage of people who agreed with the statement to those who disagreed with the statement. Those who responded with "No Opinion" are not included.

# Faith and Religious Involvement

Activity in a Religious Congregation or Community						
Study Area Comparison between 2017 & 2021	2017	2021	Point Change Between Surveys			
Involvment						
Projected percentage involved	31.0%	35.7%	4.7			
Projected percentage NOT involved	69.0%	64.3%	-4.7			

	2017	2021	Point Change Between Surveys
Directional Change in Involvement			
Percent likely to have become active	4.2%	4.7%	0.5
Percent likely to have ceased to be active	15.2%	15.6%	0.5
Percent likely to have made no change	80.7%	79.7%	-1.0

Hint: These tables compare 2021's level of involvement and the direction of active involvement to the same data from the 2017 Survey.



# **Supporting Information**

#### **Interpreting the Report**

The American Beliefs Study reports help you interpret data at a glance.

**Comparative Indexes:** All variables have a column called Comparative Index, which compares your study area with a larger area. For this report, all comparisons are with the national averages for the data item.

- Indexes of 100 mean the study area variable is the same as its base area.
- Indexes greater than 100 mean the study area variable is above the base area. The higher the number, the greater it is above the base.
- Indexes less than 100 mean the study area variable is below the base area. The lower the number, the greater it is below the base.

**Color Coding:** The Comparative Indexes columns are color coded so you can easily spot changes and the direction of change.

Index: Above Ave Ave Below Ave.

#### Support

If you need support, email us at misupport@acst.com or call 1-877-230-3212.